

# **BEST ONE**

# SUBMERSIBLE ELECTRIC PUMPS

in AISI 304

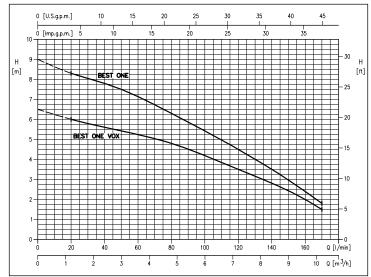




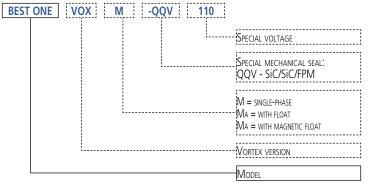
### **BEST ONE**

### **BEST ONE VOX**

### PERFORMANCE CURVES (according to ISO 9906 Attachment A)



### **IDENTIFICATION CODE**



Submersible electric pumps for clean water with hydraulics in AISI 304 stainless steel.

### **APPLICATIONS**

- Draining basements, garages, cellars or places subject to flooding
- Supplying garden fountains
- Easy emptying of tanks and reservoirs

### **TECHNICAL DETAILS**

- Standard mechanical seal
- New and revised design and shape
- Technologically and mechanically optimised
- Their versatility means they can be used in fixed or mobile installations
- Equipped with 5 m of H05 RN-F power supply cable for indoor use
- (10 m for outdoor use), with or without float

## TECHNICAL DATA

- Maximum immersion: 5 m
- Maximum temperature of the liquid: 50°C
- Max. solids size for passage:
- 10 mm
  - 20 mm for the VOX version (Vortex)
  - Asynchronous motor, 2 poles
  - Class of insulation F
  - IP68 Protection rating
  - 230V ±10%, 50Hz single phase voltage, 400 ±10%, 50Hz three phase voltage
  - Discharge connection: G1<sup>1</sup>⁄<sub>4</sub>

### MATERIALS

- External pump body, impeller, filter, motor cover, seal housing disc and motor case in AISI 304
- Shaft in AISI 303
- Mechanical seal in Carbon/Ceramic/NBR

### **SPECIAL VERSIONS**

- MS version with magnetic float
- MA version with float
- VORTEX version (VOX)

### **ACCESSORIES (on request)**

1¼ outlet connector and relative clamp
Minimum suction device up to 3 mm (for BEST ONE M, MA, T only)

For other accessories and control panels see from page 134





# **BEST ONE**

# SUBMERSIBLE ELECTRIC PUMPS

in AISI 304

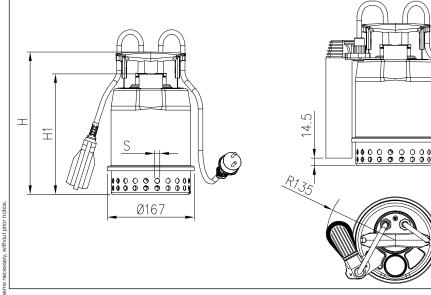
### PERFORMANCE TABLE

Model		<b>P</b> <sub>2</sub>		Capacitor		Absorbed Curr.		Q=Flow rate					
						[A]		l/min 20	40	80	120	160	170
Single phase 230V	Three phase 400V	[UD]	[LAA/]	μF	Vc	Monof	Trif.	m³/h 1,2	2,4	4,8	7,2	9,6	10,2
		[HP]	[kW]			Monof.	Ini.	H=Head [m]					
BEST ONE M	BEST ONE	0,33	0,25	8	450	2,3	0,8	8,3	7,8	6,3	4,5	2,4	1,8
BEST ONE VOX M	BEST ONE VOX	0,33	0,25	8	450	2,2	0,8	6,0	5,6	4,8	3,5	2,0	1,5

### DIMENSIONS

# **BEST ONE MA / BEST ONE VOX MA**

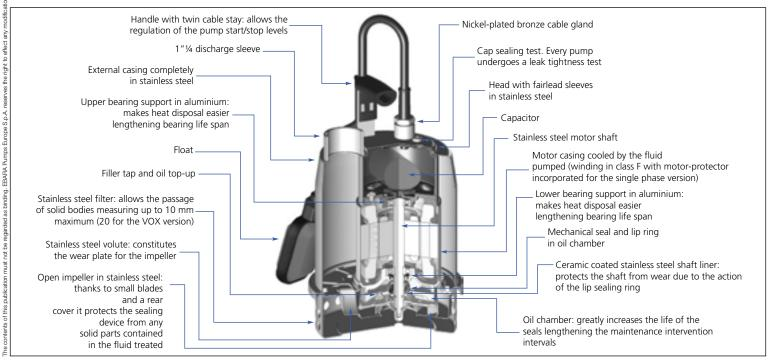
**BEST ONE MS** 



### **DIMENSIONS TABLE**

Model	Dim	Weight		
wouer	Н	H1	S	[kg]
BEST ONE	273	231	10	4,3
BEST ONE M	273	231	10	4,4
BEST ONE MA	273	231	10	4,6
BEST ONE MS	273	231	10	4,8
BEST ONE VOX	304	262	20	4,4
BEST ONE VOX M	304	262	20	4,5
BEST ONE VOX MA	304	262	20	4,7

### **SECTIONAL VIEW**



.....

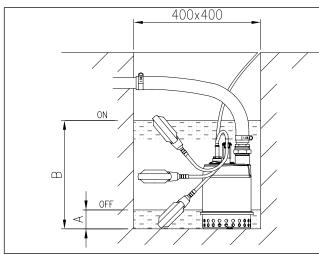




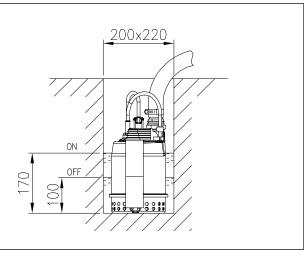
## SUBMERSIBLE ELECTRIC PUMPS in AISI 304

**INSTALLATION** 

### **BEST ONE MA / BEST ONE VOX MA**



**BEST ONE MS** 




### **INSTALLATION TABLE**

Model	Α	В	
BEST ONE MA	110	305	
BEST ONE VOX MA	110	330	

## **OPTIONAL**

### MINIMUM SUCTION DEVICE



Your Life, our Quality. Worldwide.